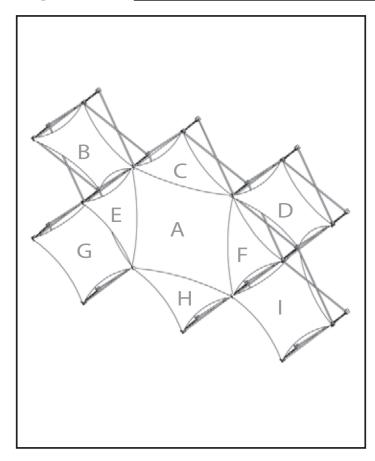
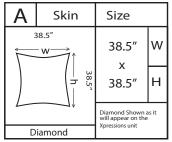
G





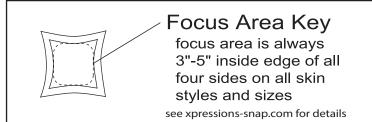


			\neg				
В	Skin	Size		C	Skin	Size	
1x1 Single Twist		28.5" W X 28.5" H		1x1 Single Twist		28.5" X 28.5" 1x1 Single Twist Shas it will appear on Xpressions unit	W H
D	Skin	Size		Е	Skin	Size	
28.5	V 56.2°	28.5"	w	28.5	V 56.2"	28.5"	w
<		x 28.5"	Н	<		x 28.5″	Н
1x1 Single Twist		1x1 Single Twist Shown as it will appear on the Xpressions unit		1x1 Single Twist		1x1 Single Twist Shown as it will appear on the Xpressions unit	
F	Skin	Size		G	Skin	Size	
28.5"	V. 49.2°	28.5"	W	28.5	15. 25. V	28.5"	w
		x 28.5"	Н			x 28.5″	Н
1x1 Single Twist		1x1 Single Twist Shown as it will appear on the Xpressions unit		1x1 Single Twist		1x1 Single Twist Shown as it will appear on the Xpressions unit	
Н	Skin	Size		Ι	Skin	Size	
39.5, J. 56.2°		28.5"	W	28.5	___\\\\\\\\\\\\\\\\\\\\\\\\	28.5"	w
		x 28.5"	Н	<		x 28.5″	Н
1x1 Single Twist		1x1 Single Twist Shown as it will appear on the Xpressions unit		1x1 Single Twist		1x1 Single Twist Shown as it will appear on the Xpressions unit	

Please add a 1.5" bleed on all sides of each file submitted.



It is recommended that all text and borders be 2" from the finish size



©2004/Patent Pending

xpressions \$NAP!™ Setup Guide

• File Setup •

FOR GENERAL FILE SETUP CONSULT THE FULL FILE PREP GUIDELINE AT: http://xpressions-snap.com/guidelines.htm

For all XSnap skins we require 1.5" of bleed OVERALL (.75" on all sides). If bleed is not provided to us we will do our best to add/clone your artwork when applicable. If not, we will need to bleed out your image to ensure we have enough for print/finishing. See example below:

Artwork provided w/out bleed



Image bled out for print size



Finished Size



X-Factor

Due to the nature of the Xpressions® graphics, we recommend keeping all artwork elements you do not want distorted (ie text, logos, or faces) 3-5" in on all sides. Examples below:

5" in - least amount of distortion



3" in - distortion becomes more apparent



1" in - distortion very noticeable

