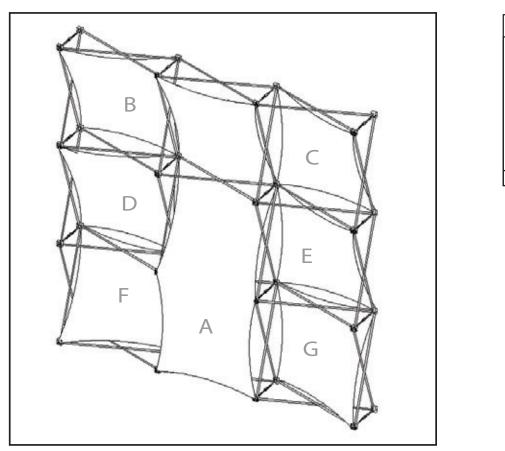
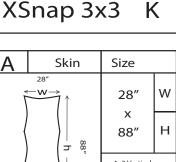
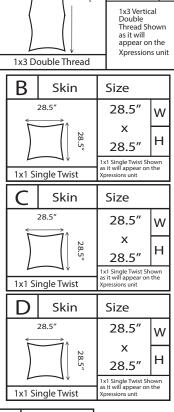
xpressions^{SNAP!}



Please add a 1.5" bleed on all sides of each file submitted.

Ν



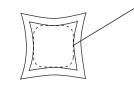


Ε	Skin	Size		F	Skin	Size		G	Skin	Size	
28.5″		28.5″	w	28.5″		28.5″	w	28.5″		28.5″	w
		x 28.5″	н		28.5"	x 28.5″	н		28.5"	x 28.5″	н
س به سر 1x1 Single Twist		1x1 Single Twist Shown as it will appear on the Xpressions unit		1x1 Single Twist		1x1 Single Twist Shown as it will appear on the Xpressions unit		1x1 Single Twist		1x1 Single Twist Shown as it will appear on the Xpressions unit	

It is recommended that all text and borders be 2" from the finish size



2010 Hancock Street San Diego, CA 92110 800.697.4670 info@beautifuldisplays.com



Focus Area Key focus area is always 3"-5" inside edge of all four sides on all skin styles and sizes see xpressions-snap.com for details

©2004/Patent Pending

xpressions SNAP! Setup Guide

• File Setup •

FOR GENERAL FILE SETUP CONSULT THE FULL FILE PREPGUIDELINE AT: http://xpressions-snap.com/guidelines.htm

For all XSnap skins we require 1.5" of bleed OVERALL (.75" on all sides). If bleed is not provided to us we will do our best to add/clone your artwork when applicable. If not, we will need to bleed out your image to ensure we have enough for print/finishing. See example below:

Artwork provided w/out bleed



Image bled out for print size



Finished Size



• X-Factor •

Due to the nature of the Xpressions[®] graphics, we recommend keeping all artwork elements you do not want distorted (ie text, logos, or faces) 3-5" in on all sides. Examples below:

5" in - least amount of distortion



3" in - distortion becomes more apparent



1" in - distortion very noticeable



PLEASE NOTE IF DISTORTION IS INTENDED AS PART OF DESIGN